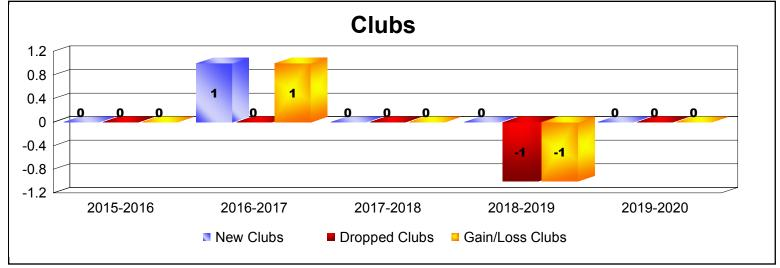
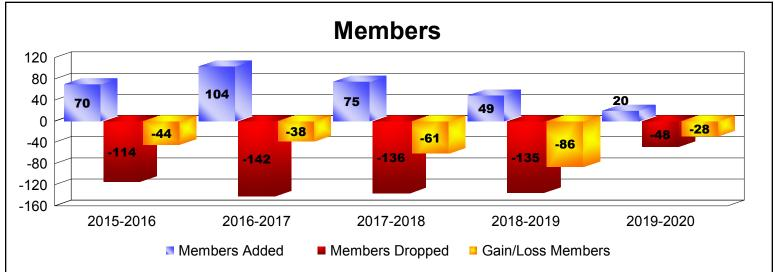
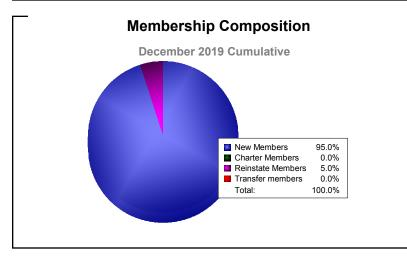
District 14 E

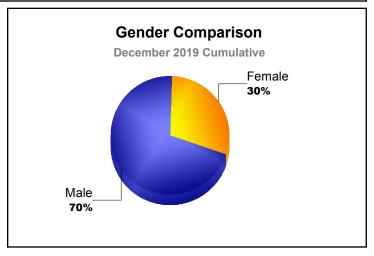
As of December 2019 Cumulative

Year	New Clubs	Dropped Clubs	Gain/ Loss Clubs	New Members	Charter Members	Reinstate Members	Transfer Members	Total Member Added	Total Members Dropped	Gain/ Loss Members
2015-2016	0	0	0	64	0	4	2	70	-114	-44
2016-2017	1	0	1	70	31	2	1	104	-142	-38
2017-2018	0	0	0	66	2	4	3	75	-136	-61
2018-2019	0	-1	-1	44	0	3	2	49	-135	-86
2019-2020	0	0	0	19	0	1	0	20	-48	-28
Average	0	0	0	53	7	3	2	64	-115	-51









MBR0065 Page 1 of 1 1/6/2020 4:31:32AM